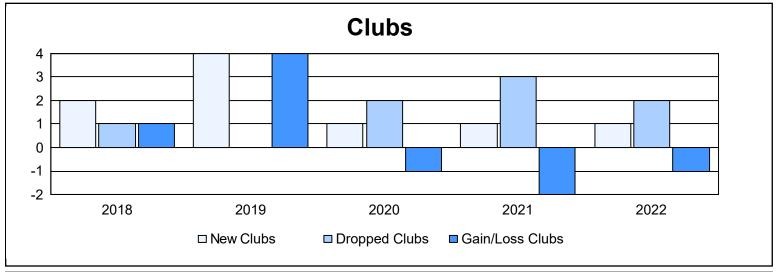
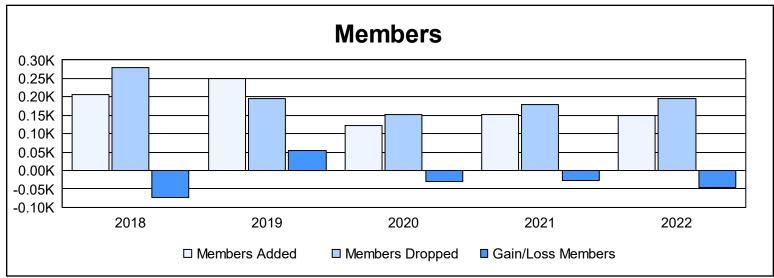
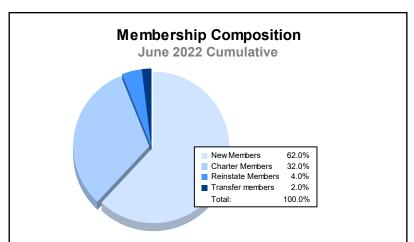
District D 2

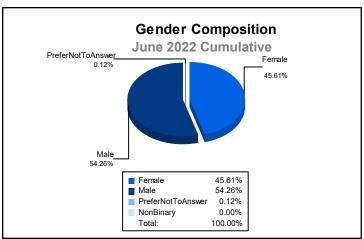
As of June 2022 Cumulative

Year	New Clubs	Dropped Clubs	Gain/ Loss Clubs	New Members	Charter Members	Reinstate Members	Transfer Members	Total Member Added	Total Members Dropped	Gain/ Loss Members
2017-2018	2	1	1	141	54	6	6	207	280	-73
2018-2019	4	0	4	128	113	8	2	251	196	55
2019-2020	1	2	-1	81	39	1	1	122	152	-30
2020-2021	1	3	-2	85	61	6	0	152	180	-28
2021-2022	1	2	-1	93	48	6	3	150	195	-45
Average	2	2	0	106	63	5	2	176	201	-24









MBR0065 Page 2 of 2 10/11/2022 7:46:33AM